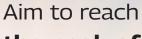
mahindra **III** Manulife



# the peak of financial growth

# Mahindra Manulife **Aggressive Hybrid Fund**

(An open ended hybrid scheme investing predominantly in equity and equity related instruments)

September 30, 2024

# Why invest in this Scheme ?



Balanced portfolio with growth focus



Data as on September 30, 2024

Security selection through robust process frameworks



Suitable for planning long term goals

# Scheme Positioning

Distributed by:

- Tactical allocations across asset class adaptive to market cycles
- Higher equity allocation to companies with high growth potential from across market caps
- High emphasis on quality of debt securities through a robust credit risk appraisal process

## 12 Month Market Capitalization Trend (% to Equity Holdings)



As per the Market Capitalization data provided by AMFI (In line with the applicable SEBI guidelines)

#### Top 5 Sectors of the scheme@ (% to Net Assets)

Sector	MMAHF*	CRISIL Hybrid 35+65 Aggressive Index		
Financial Services	22.22%	28.99%		
Fast Moving Consumer Goods	8.69%	7.88%		
Information Technology	7.98%	10.22%		
Oil Gas & Consumable Fuels	7.31%	9.31%		
Consumer Services	5.87%	3.71%		

<sup>®</sup>For the equity portion

\*Mahindra Manulife Aggressive Hybrid Fund

# Portfolio Information

Annualised Portfolio YTM*1A	7.60%²			
Macaulay Duration^	5.01 years²			
dified Duration <sup>^</sup> 4.80 <sup>2</sup>				
Residual Maturity^	8.85 years <sup>2</sup>			
tfolio Turnover Ratio (Last 1 year) 0.84				
As on (Date)	September 30, 2024			
Standard Deviation 10.56%				
Beta	1.13			
Sharpe Ratio#	0.97			
Jenson's Alpha	0.2270			

<sup>\*</sup>In case of semi annual YTM it will be annualised \*For debt component

#Risk-free rate assumed to be 6.76% (MIBOR as on 30-09-24) - Source: www.mmda.org

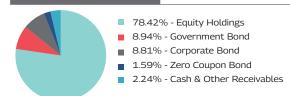
<sup>a</sup>Yield to maturity should not be construed as minimum return offered by the Scheme; <sup>2</sup>Calculated amount invested in debt securities (including accrued interest), deployment of funds in TREPS and Rev Repo and net receivable / payable.

Calculated for the period since inception till September 30, 2024. | Data Source: ICRA Analytics, Bloomberg | Data as on September 30, 2024 | N.A.: Net Assets

### Portfolio Update for the Month

- Key Overweight sectors/Industries include FMCG, Construction and Consumer Services sector vs the Scheme's Benchmark
- Key Underweight sectors /Industries include Metals & Mining, Power and Finance vs the Scheme's Benchmark

# Asset Allocation (%)



Data as on September 30, 2024

### Top 10 Equity Holdings (as on September 30, 2024)

Security	% of Net Assets
HDFC Bank Limited	5.96%
ICICI Bank Limited	5.20%
Infosys Limited	3.99%
Reliance Industries Limited	3.87%
Larsen & Toubro Limited	2.95%
State Bank of India	2.87%
ITC Limited	2.61%
Axis Bank Limited	2.23%
Tata Consultancy Services Limited	1.98%
UltraTech Cement Limited	1.84%
Total	33.50%

### Top 5 Debt Holdings (as on September 30, 2024)

Security	% to Net Assets
7.1% GOI (MD 08/04/2034) (SOV)	3.00%
Bharti Telecom Limited (CB)	1.63%
7.3% GOI (MD 19/06/2053) (SOV)	1.62%
Tata Motors Finance Limited (ZCB)	1.59%
7.23% GOI (MD 15/04/2039) (SOV)	1.40%
Total	9.24%

CP - Commercial Paper, CD - Certificate of Deposit, CB - Corporate Bond, SOV- Sovereign

#### **Investment Objective:**

The Scheme seeks to generate long term capital appreciation and also income through investments in equity and equity related instruments and investments in debt and money market instruments. However, there can be no assurance that the investment objective of the Scheme will be achieved. The Scheme does not assure or guarantee any returns.

#### **Fund Manager:**

**Ms. Fatema Pacha (Equity) | Total Experience:** 18 years **Experience in managing this fund:** 3 years and 11 months (Managing since October 16, 2020)

Mr. Manish Lodha (Equity) | Total Experience: 23 years

**Experience in managing this fund:** 3 years and 9 months (Managing since December 21, 2020)

Mr. Rahul Pal (Debt) | Total Experience: 22 years

**Experience in managing this fund:** 5 years and 2 month (Managing since 744:10, 2010)

since July 19, 2019)

Mr. Amit Garg (Debt) | Total Experience: 19 years

**Experience in managing this fund:** 5 months (Managing since May 02, 2024)

02, 2024)

Date of allotment: July 19, 2019

Benchmark: CRISIL Hybrid 35+65 Aggressive Index

**Option:** IDCW (IDCW Option will have IDCW Reinvestment (D) & IDCW Payout facility) and Growth (D) D-Default

**Minimum Application Amount:** Rs. 1,000/- and in multiples of Re. 1/-thereafter

**Minimum Weekly & Monthly SIP Amount:** Rs 500 and in multiples of Re. 1/thereafter

Monthly AAUM as on September 30, 2024 (Rs. in Cr.): 1,463.03

Quaterly AAUM as on September 30, 2024 (Rs. in Cr.):  $1,\!387.83$ 

Monthly AUM as on September 30, 2024 (Rs. in Cr.): 1,487.60

Entry Load: Not applicable

**Exit Load:** 10% of the units allotted shall be redeemed without any exit load, on or before completion of 3 months from the date of allotment of Units.

Any redemption in excess of the above limit shall be subject to the following exit load:

- An exit load of 1% is payable if Units are redeemed / switched-out on or before completion of 3 months from the date of allotment of Units;
- $\bullet$  Nil If Units are redeemed / switched-out after completion of 3 months from the date of allotment of Units

#### Significant Portfolio changes of the Current Month

Fresh Additions		Complete Exits			
Security		Security			
Arvind Fashions Limited	Zomato Limited	Indus Towers Li	mited	-	
Devyani International Limited	-	-		-	
JK Cement Limited		-			

Note: The companies/stock(s) referred above are only for the purpose of disclosure of significant portfolio changes during the month and should not be construed as recommendation to buy/sell/ hold. The fund manager may or may not choose to hold these companies/stocks, from time to time. Investors are requested to consult their financial, tax and other advisors before taking any investment decision(s). Data as on September 30, 2024

#### Scheme Performance (as on September 30, 2024)

Mahindra Manulife Aggressive	CAGR Returns (%)				Value of Investment of ₹ 10,000*				NAV / Index Value	
Hybrid Fund	1 Year	3 Years	5 Years	Since Inception	1 Year (₹)	3 Years (₹)	5 Years (₹)	Since Inception	(as on September 30, 2024)	
Regular Plan - Growth Option	37.40	17.70	21.11	21.25	13,764	16,313	26,085	27,266	27.2658	
CRISIL Hybrid 35+65 Aggressive Index^	28.52	13.61	16.80	16.30	12,870	14,671	21,756	21,951	20,790.48	
Nifty 50 TRI^^	32.80	14.92	18.95	18.34	13,300	15,184	23,839	24,029	38,315.21	

^Benchmark ^^Additional Benchmark. CAGR - Compounded Annual Growth Rate. Inception/Allotment date: 19-Jul-19. Past performance may or may not be sustained in future and should not be used as a basis of comparison with other investments. Since inception returns of the scheme is calculated on face value of Rs. 10 invested at inception. The performance details provided above are of Growth Option under Regular Plan. Different Plans ie. Regular Plan and Direct Plan under the scheme has different expense structure. \*Based on standard investment of Rs. 10,000 made at the beginning of the relevant period. Ms. Fatema Pacha is managing this scheme since October 16, 2020. Mr. Manish Lodha is managing this fund since December 21, 2020. Mr. Amit Garg is managing the scheme since May 02, 2024.

#### SIP Performance (as on September 30, 2024)

SIP Investment	Total Amount Invested (₹)	Regular Plan		CRISIL Hybrid 3!		Nifty 50 TRI^^		
Period		Market Value (₹)	CAGR Returns (%)	Market Value (₹)	CAGR Returns (%)	Market Value (₹)	CAGR Returns (%)	
1 Year	1,20,000	1,43,930	38.99	1,37,859	28.75	1,41,142	34.26	
3 Years	3,60,000	5,23,535	25.91	4,82,070	19.92	4,99,516	22.48	
5 Years	6,00,000	10,80,163	23.74	9,52,361	18.54	10,32,274	21.86	
Since Inception	620,000	11 34 126	23.54	997102	18.42	10.81.909	21.66	

\*\*Benchmark \*\*Additional Benchmark CAGR - Compounded Annual Growth Rate. Inception/Allotment date: 19-Jul-19. **Past performance may or may not be sustained in future and should not be used as a basis of comparison with other investments.** Returns greater than 1 year period are compounded annualized. For SIP returns, monthly investment of equal amounts invested on the 1st business day of every month has been considered. CAGR Returns (%) are computed after accounting for the cash flow by using the XIRR method (investment internal rate of return).

#### Distributed by:

**Disclaimer:** Readers of this material should rely on information / data arising out of their own investigations and advised to seek independent professional advice and arrive at an informed decision before making any investments. Neither Mahindra Manulife Investment Management Private Limited nor Mahindra Manulife Trustee Private Limited, its directors or associates shall be liable for any damages that may arise from the use of the information contained herein.

**Get in Touch:** Unit No. 204, 2nd Floor, Amiti Building, Piramal Agastya Corporate Park, LBS Road, Kamani Junction, Kurla (W), Mumbai – 400 070. Phone: +91-22-66327900, Fax: +91-22-66327932

Toll Free No.: 1800 419 6244 Website: www.mahindramanulife.com

Scheme Name	This Product is Suitable for investors who are seeking**
Mahindra Manulife Aggressive Hybrid	Long term capital appreciation and generation of income;
Fund	<ul> <li>Investment in equity and equity related instruments and debt and money market instruments.</li> </ul>



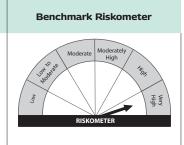
will be at very high risk

Scheme Riskometer

Benchmark

CRISIL
Hybrid 35+65
Aggressive
Index

Scheme



<sup>\*\*</sup>Investors should consult their financial advisers if in doubt about whether the product is suitable for them.

Scheme Name	Scheme	Fund Manager(s)	Managing	CAGR Returns (%)		
	Inception Date		since	1 yr	3 yrs	5 yrs
Mahindra Manulife ELSS Tax Saver Fund - Reg - Growth	18-Oct-16	Ms. Fatema Pacha	16-Oct-20	24.60	1611	20.41
		Mr. Manish Lodha	21-Dec-20	31.60	16.11	20.41
Nifty 500 TRI^				41.27	18.42	22.25
Mahindra Manulife Multi Cap Fund - Reg - Growth	11-May-17	Mr. Manish Lodha	21-Dec-20	45.56	21.93	27.43
		Ms. Fatema Pacha	16-Oct-20	45.50	21.93	27.43
Nifty 500 Multicap 50:25:25 TRI^				44.06	21.14	25.88
Mahindra Manulife Consumption Fund - Reg - Growth	13-Nov-18	Mr. Abhinav Khandelwal	1-Apr-22	48.96	22.81	20.56
		Ms. Fatema Pacha	21-Dec-20			
Nifty India Consumption TRI^				52.80	22.53	22.26
Mahindra Manulife Mid Cap Fund - Reg - Growth	30-Jan-18	Mr. Abhinav Khandelwal	1-Feb-22	53.41	27.23	30.06
NEG ACT ASSOCIATION		Mr. Manish Lodha	21-Dec-20	47.00	20.42	24.45
Nifty Midcap 150 TRI^	04 5-1-47	Ma Marriala I a dla a (Farrita a Paretia a)	24 D 20	47.90	26.12	31.42
Mahindra Manulife Equity Savings Fund - Reg - Growth	01-Feb-17	Mr. Manish Lodha (Equity Portion)	21-Dec-20			
		Mr. Renjith Sivaram (Equity Portion)	03-Jul-23	16.41	9.11	12.11
		Mr. Rahul Pal (Debt Portion)	05-Jan-24	10.41	9.11	12.11
		Mr. Pranav Patel#	Since inception			
Nifty Equity Savings TRI^				16.16	9.29	10.85
Mahindra Manulife Large Cap Fund - Reg - Growth	15-Mar-19	Ms. Fatema Pacha	21-Dec-20			
<b>.</b>		Mr. Abhinav Khandelwal	1-Mar-22	34.59	15.03	18.06
Nifty 100 TRI^				38.59	15.93	19.57
Mahindra Manulife Large & Mid Cap Fund - Reg - Growth	30-Dec-19	Mr. Manish Lodha	21-Dec-20	20.22	40.12	
		Mr. Abhinav Khandelwal	1-Feb-22	38.29	19.43	-
NIFTY Large Midcap 250 TRI^				43.26	21.05	-
Mahindra Manulife Arbitrage Fund - Reg - Growth	24-Aug-20	Mr. Abhinav Khandelwal	1-Apr-22			
		(Equity Portion)		5.94	4.72	_
		Mr. Manish Lodha (Equity Portion)	21-Dec-20	5.94	4.72	-
		Mr. Rahul Pal (Debt Portion)	Since inception			
Nifty 50 Arbitrage Index^				7.05	6.09	-
Mahindra Manulife Focused Fund - Reg - Growth	17-Nov-20	Mr. Krishna Sanghavi	Since inception	48.39	22.72	_
		Ms. Fatema Pacha	21-Dec-20			
Nifty 500 Index TRI^				41.27	18.42	-
Mahindra Manulife Flexi Cap Fund - Reg - Growth	23-Aug-21	Ms. Fatema Pacha	Since inception	36.04	18.10	_
		Mr. Manish Lodha				
Nifty 500 TRI^				41.27	18.42	-
Mahindra Manulife Liquid Fund - Reg - Growth	04-Jul-16	Mr Rahul Pal	Since inception	7.34	6.10	5.28
		Mr. Amit Garg	08-Jun-20			
CRISIL Liquid Debt A-I Index^				7.34	6.17	5.33
Mahindra Manulife Low Duration Fund - Reg - Growth	15-Feb-17	Mr Rahul Pal	Since inception	6.95	5.48	5.39
CRISIL Low Duration Debt A-I Index^	47.0 : 10	Ma Dall I D I	Character or	7.57	6.17	6.07
Mahindra Manulife Ultra Short Duration Fund - Reg - Growth	17-Oct-19	Mr Rahul Pal	Since inception	7.18	5.85	-
		Mr. Amit Garg	08-Jun-20			
CRISIL Ultra Short Duration Debt A-I Index^	22.701.40	Ma Delivit Del	Cines inti-	7.62	6.37	-
Mahindra Manulife Overnight Fund - Reg - Growth	23-Jul-19	Mr Rahul Pal	Since inception	6.67	5.66	4.75
CDICIL Liquid Ovornight Indov		Mr. Amit Garg	08-Jun-20	6.01	F 04	4.00
CRISIL Liquid Overnight Index^	20 407 40	Mr Dahul Dal	Since incertica-	6.81	5.81	4.89
Mahindra Manulife Dynamic Bond Fund - Reg - Growth	20-Aug-18	Mr. Rahul Pal	Since inception	9.32	4.82	4.91
CRISIL Dynamic Bond A-III Index^	22 Feb 24	Mr. Dahid Dal	Cinco incentia:	9.31	5.74	7.07
Mahindra Manulife Short Duration Fund - Reg - Growth	23-Feb-21	Mr. Rahul Pal	Since inception	7.77	5.30	-
CDICIL Chart Duration Dobt A II IndexA		Mr. Pranav Patel#	05-Jan-24	7.01	F 00	
CRISIL Short Duration Debt A-II Index^				7.91	5.80	-
Mahindra Manulife Balanced Advantage Fund - Reg -	30-Dec-21	Ms. Fatema Pacha (Equity Portion)				
Growth		Mr. Manish Lodha (Equity Portion)	Since inception	27.53	-	-
		Mr. Rahul Pal (Debt Portion)				
Niffy 50 Hybrid Composite Debt 50: 50 Indov		, , ,		20.50	_	
Nifty 50 Hybrid Composite Debt 50: 50 Index^				20.58	-	-
Mahindra Manulife Small Cap Fund - Reg - Growth	12-Dec-22	Mr. Abhinav Khandelwal	Since inception	59.14	_	_
	l .	Mr. Manich Lodha		JJ.14	_	_
		Mr. Manish Lodha				l

<sup>^</sup>Benchmark CAGR - Compounded Annual Growth Rate. \*Dedicated Fund Manager for Overseas Investments.

Past performance may or may not be sustained in future and should not be used as a basis of comparison with other investments. The performance details provided above are of Growth Option under Regular Plan. Different Plans i.e. Regular Plan and Direct Plan under the scheme has different expense structure. Mr. Rahul Pal manages 11 schemes, Ms. Fatema Pacha manages 8 schemes, Mr. Manish Lodha manages 10 schemes each of Mahindra Manulife Mutual Fund and Mr. Amit Garg is managing 5 schemes of Mahindra Manulife Mutual Fund. The performance data for the schemes which have not completed one year has not been provided. Performance as on September 30, 2024

**Disclaimer:** Readers of this material should rely on information / data arising out of their own investigations and advised to seek independent professional advice and arrive at an informed decision before making any investments. Neither Mahindra Manulife Investment Management Private Limited nor Mahindra Manulife Trustee Private Limited, its directors or associates shall be liable for any damages that may arise from the use of the information contained herein.

**Get in Touch:** Unit No. 204, 2nd Floor, Amiti Building, Piramal Agastya Corporate Park, LBS Road, Kamani Junction, Kurla (W), Mumbai - 400 070. Phone: +91-22-66327900, Fax: +91-22-66327932, Toll Free No.: 1800 419 6244 Website: www.mahindramanulife.com